ACPL DIGEST (Feb-24)

Abbasi and Company (Pvt.) Limited (ACPL) is amongst the notable financial brokerage firms in Pakistan. The company is a TREC holder of Pakistan Stock Exchange Limited (PSX) and is a universal member of Pakistan Mercantile Exchange Limited (PMEX). Pakistan Credit Rating Agency (PACRA) has assigned the initial broker rating of "BMR 2" and "BFR 2" with "Stable" outlook to Abbasi and Company (Pvt.) Limited.

ACPL Research covers 46 scrips from 14 sectors which constitute around 60% of the market capitalization of the KSE 100 index

7MFY24

\$15.8 bn

ACPL DIGEST (Feb-24)

Remittances

7MFY23

\$16.3 bn

| The KCE 100 index embedied on evaluatile is unrequire Fahrware 2024. The |
|---|
| The KSE-100 index embarked on a volatile journey in February 2024. The |
| month commenced with a positive first week, reflecting some investor |
| optimism. However, this sentiment quickly dissipated as the national |
| elections unfolded, casting a shadow of uncertainty over the market. |
| The ongoing elections and their post-election phase significantly |
| impacted the KSE-100. The uncertainty surrounding the formation of a |
| new government and the potential economic policies it might |
| implement led to a market correction. The index lost around 3,000 |
| points, dipping to approximately 59,000 during this period. However, |
| towards the latter part of February, a sense of optimism gradually |
| returned to the market. As the uncertainties regarding the new |
| government formation subsided, a glimmer of hope emerged. This |
| renewed confidence and strong foreign buying fueled a market rally, |
| with the index reclaiming its earlier losses by surging nearly 5,000 points |

Change

▼ -3.0%

Exports

7MFY23

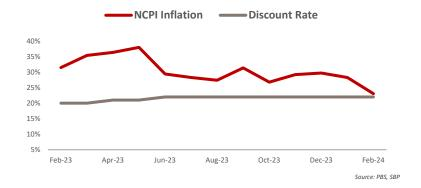
\$16.48 bn

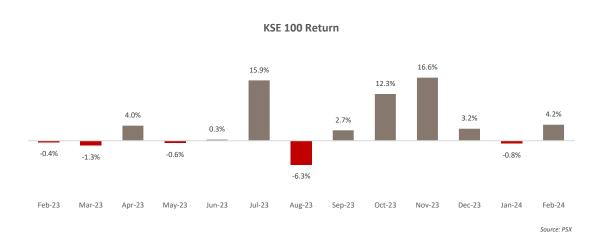
Change

▲ 7.9%

7MFY24

\$17.78 bn





Change

▼ -14.1%

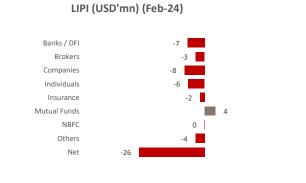
Imports

7MFY23

\$36.03 bn

7MFY24

\$30.94 bn



FIPI (USD'mn) (Feb-24)





7MFY23

-\$19.6 bn

Current Account

7MFY24

-\$13.2 bn

ACPL DIGEST (Feb-24)



in the final week. Looking forward the current market sentiment is cautiously optimistic. Encouraging news surrounding the International Monetary Fund's (IMF) willingness to collaborate with the new government further bolsters investor confidence. This positive outlook suggests that the KSE-100 might continue its upward trajectory in the coming period. Furthermore, we anticipate a gradual decline in inflation in the near future. This development is poised to have a positive impact on the overall economy and the stock market. The potential decrease in the policy rate that accompanies this trend is expected to enhance corporate profitability, ultimately contributing positively to the market.

Our recommended stocks include AIRLINK, MLCF, MEBL, UBL, PIOC, FCCL, and GAL.

| | | | | | | | | | | | (USD' m | in) (Feb-24) |
|-----------|----------------------------|--------|-------|------------|-------|--------|-------|-------|-------|---------|---------|--------------|
| | | Cement | Banks | Fertilizer | Food | E&P | ОМС | Power | Tech | Textile | Others | Gross |
| | Banks / DFI | 1.29 | -1.40 | -5.22 | -0.29 | 3.00 | -0.58 | -2.17 | 0.30 | -0.18 | -1.48 | -6.73 |
| | Broker Proprietary Trading | 0.32 | 0.08 | -0.05 | 0.70 | -4.92 | -0.76 | -0.27 | -0.04 | -0.01 | 1.74 | -3.21 |
| | Companies | -0.39 | -7.01 | 2.66 | 0.26 | 0.16 | -0.14 | -2.03 | -0.23 | 0.82 | -2.05 | -7.95 |
| LIPI | Individuals | -1.49 | 1.39 | -0.06 | -0.87 | -2.82 | -0.46 | 2.50 | 1.44 | -0.45 | -5.61 | -6.44 |
| Portfolio | Insurance Companies | 1.19 | -0.46 | -0.58 | -0.19 | -0.15 | 0.40 | -0.28 | 0.07 | 0.27 | -2.09 | -1.80 |
| | Mutual Funds | 0.79 | 0.72 | -0.30 | -0.13 | -1.01 | 1.08 | 0.56 | 1.30 | -0.43 | 1.73 | 4.33 |
| | NBFC | 0.02 | -0.06 | -0.03 | 0.00 | -0.04 | 0.00 | 0.02 | -0.01 | 0.01 | 0.03 | -0.06 |
| | Other Organization | -0.00 | 0.64 | -1.18 | -0.18 | -4.26 | 0.06 | 0.88 | -0.10 | 0.05 | 0.17 | -3.91 |
| | LIPI Total | 1.73 | -6.08 | -4.75 | -0.70 | -10.03 | -0.40 | -0.79 | 2.73 | 0.09 | -7.56 | -25.76 |

| | | Cement | Banks | Fertilizer | Food | E&P | ОМС | Power | Tech | Textile | Others | Gross |
|-------------------|--------------------|--------|-------|------------|-------|-------|-------|-------|-------|---------|--------|-------|
| FIPI Portfolio | Foreign Corporates | 0.06 | 5.44 | 5.17 | 0.91 | 9.76 | -0.31 | 0.06 | -2.93 | -0.02 | 7.87 | 26.00 |
| | Foreign Individual | 0.00 | 0.00 | 0.00 | 0.00 | -0.02 | 0.02 | 0.00 | 0.04 | 0.00 | -0.04 | -0.01 |
| POLIDIIO | Overseas Pakistani | -1.78 | 0.65 | -0.42 | -0.21 | 0.30 | 0.70 | 0.73 | 0.15 | -0.07 | -0.28 | -0.23 |
| | Total | -1.73 | 6.08 | 4.75 | 0.70 | 10.03 | 0.40 | 0.41 | -2.73 | -0.09 | 7.56 | 25.76 |

Source: NCCPL

COMMODITIES OVERVIEW



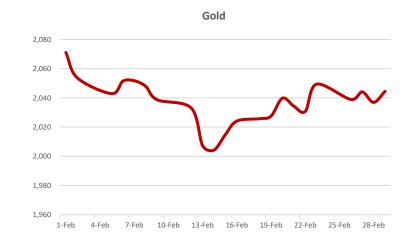
Crude Oil

The month commenced positively for Brent oil, surging above \$83 per barrel in the first week due to concerns over potential Middle East supply disruptions amid geopolitical tensions. However, optimism waned as the month progressed, influenced by rising global economic uncertainty, weakened demand fears, and the resumption of Russian oil exports increasing overall supply. Shifting market sentiment, marked by volatility and investor risk aversion, contributed to short-term fluctuations and added selling pressure. Looking ahead, there's an anticipation of an upward trend in crude oil. Ongoing geopolitical tensions, such as Houthi attacks in the Red Sea, and a noticeable decline in oil supply, aligning with an expected rise in demand, indicate potential market upturn in the near future.

Gold

February 2024 saw gold prices fluctuate significantly after surpassing \$2,000 in late January. Despite initially hovering around this level during the first week of February, challenges arose with Federal Reserve announcements signaling a potential delay in rate cuts, diminishing gold's appeal. However, ongoing geopolitical tensions, particularly related to the conflict in Ukraine, sustained demand for safe-haven assets, mitigating a steeper decline. Despite reaching highs of around \$2,075, a correction ensued due to the Fed's policy stance. By month-end, gold prices stabilized around \$2,040. Moving forward, we anticipate a gradual increase in gold prices, but any Fed interest rate hike may exert selling pressure.





DISCLAIMER

This report has been prepared by Abbasi & Company (Private) Limited and is provided for information purposes only. Under no circumstances, this is to be used or considered as an offer to sell or solicitation of any offer to buy. While reasonable care has been taken to ensure that the information contained therein is not untrue or misleading at the time of publication, we make no representation as to its accuracy or completeness and it should not be relied upon as such. From time to time, Abbasi & Company (Private) Limited and or any of its officers or directors may, as permitted by applicable laws, have a position, or otherwise be interested in any transaction, in any securities directly or indirect ysubject of this report. This report is provided only for the information of the information of the investments in capital markets are subject to market risk and Abbasi & Company (Private) Limited as a firm may judgment and accumen before making any investment. The views expressed in this report are those of Abbasi & Company (Private) Limited as a firm may have business relationships, including investment-banking relationships, with the companies referred to in this report. Abbasi & Company (Private) Limited does not ace as a market maker in the securities of the subject company. Abbasi & Company (Private) Limited or any officers, directors, associates or close relatives are not currently serving or have served in the past three years as a director or officer of the subject company. Abbasi & Company (Private) Limited or any officers, directors, associates or close relatives have not exceeding 1% of the subject company. Abbasi & Company (Private) Limited or any officers, directors, associates or close relatives are not currently serving or have served in the past three years as a director or officer of the subject company. Abbasi & Company (Private) Limited or any officers, directors, associates or close relatives have not received compensation for on the subject company or its directors, associates or close relative

VALIDITY OF THE PUBLICATION OR REPORT

The information may be subject to change without notice, its accuracy is not guaranteed, it may be incomplete or condensed and it may not contain all material information concerning the company, jurisdiction or financial instruments referred to in this report. The valuations, opinions, estimates, forecasts, ratings or risk assessments herein constitutes a judgment as of the date of this report and were based upon several estimates and assumptions and are inherently subject to significant uncertainties and contingencies. It can be expected that one or more of the estimates on which the valuations, opinions, estimates, forecasts, ratings or risk assessments were based will not materialize or will vary significantly from actual results. Therefore, the inclusion of the valuations, opinions, estimates, forecasts, ratings or risk assessments described herein is not to be relied upon as a representation and/or warranty by Abbasi & Company (Private) Limited and/or its other associated and affiliated companies, that:

- I. Such valuations, opinions, estimates, forecasts, ratings or risk assessments or their underlying assumptions will be achieved, and
- II. There is any assurance that future results or events will be consistent with any such valuations, opinions, estimates, forecasts, ratings or risk assessments stated therein

DEFINITION OF TERMS

| ТР | Target Price | DDM | Dividend Discount Model | FCF | Free Cash Flows |
|------|---------------------------|------|-------------------------|------|-------------------------|
| FCFE | Free Cash Flows to Equity | FCFF | Free Cash Flows to Firm | DCF | Discounted Cash Flows |
| PE | Price to Earnings Ratio | PB | Price to Book Ratio | BVPS | Book Value Per Share |
| EPS | Earnings Per Share | DPS | Dividend Per Share | ROE | Return of Equity |
| ROA | Return on Assets | SOTP | Sum of the Parts | JPB | Justified Price to Book |

Ratings are updated to account for any development impacting the economy/sector/company, changes in analysts' assumptions or a combination of these factors.

VALUATION METHODOLOGY

To arrive at our Target Price, Abbasi & Company (Private) Limited uses different valuation methods which include:

- I. Discounted Cash Flow Model
- II. Dividend Discount Model
- III. Relative Valuation Model
- IV. Sum of Parts Valuation

PREPARED BY

Muhammad Fawad Naveed Phone: (+92) 42 38302028 Ext: 117 Email: fawad@abbasiandcompany.com

RESEARCH DEPARTMENT

6 - Shadman, Lahore Phone: (+92) 42 38302028; Ext: 116, 117 Email: research@abbasiandcompany.com web: www.abbasiandcompany.com

HEAD OFFICE

6 - Shadman, Lahore Phone: (+92) 42 38302028 Email: support@abbasiandcompany.com web: www.abbasiandcompany.com